





EB3FX/HC/PB - Lincat
FilterFlow Counter-top
Combined Water Boiler &
Chiller with Push Button
Dispense - W 250 mm 3.0 kW

The FilterFlow Combined Water Boiler and Chiller exists because we don't believe you should have to use two different appliances in July and January - it provides hot and cold water on tap, 24/7.

- Convenient push button operation, ideal for front of house and self service
- Filtered chilled and hot water on tap 24 hours a day, space saving and economic - no need for a separate boiler and chiller
- Narrow 250mm footprint saves valuable counter space without compromising capacity or performance
- Built-in water filtration system improves water quality and reduces scale build-up. High volume, easy change FilterFlow cartridge
- Easily operated from a large, colour touchscreen display. Menu navigation is quick and easy with the temperature and timer simple to adjust
- Enhanced diagnostics identify possible causes. The on screen diagnostic information will enable the engineer to identify the parts needed and repair your water boiler at first visit

Specifications Summary **Power and Performance** Range Name FilterFlow **Hot and Cold Water Output Power Type** Electric **Rapid Draw Off Litres** 5.0[Hot] **Unit Type** Counter-top Total Power kW Available in UK Only Temperature Range °C <11[Cold], 70 - 98[Hot] No **UK Warranty** IP Rating IP23 2 Years Parts and Labour Warranty **Export Warranty** Contact your local dealer **Rapid Draw Off Cups** 25 GTIN Code 5056105118237 **Hourly Output Litres** 12 [Cold],28 [Hot] **Hourly Output Cups** 60 [Cold],140 [Hot] **Temperature Control** Electronic **Key Specifications Weights and Dimensions** Unit Height (External) mm **Capacity Litres** 596 Refrigerant Type R134a Unit Width (External) mm 250 Outlet Push Button [Twin Spout] Unit Depth (External) mm 570 Dispense Lock Net Weight Kg No 24.8 **WRAS Approved** Yes **Supply Connections Shipping Requires Installation** Packed Weight Kg No 31.7 **UK 3 Pin Plug** Packed Height cm Yes 88 **Requires Hardwiring** Packed Width cm 65 No Packed Depth cm **Electrical Supply Rating Watts** 3,000 38 Single Phase Amps 13 N Single Phase Voltage 230 Water Connection BSPT 3/4" **Water Connection Pressure Bar** 2.0 - 7.0

Available Accessories

BP10 NULL

Product Code: EB3FX/HC/PB Page Number: 1 Print Date: 20/05/2019





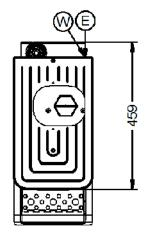
Available Accessories

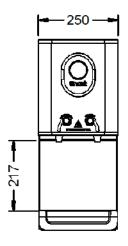
BR57 EB3FX/HC WALL BRACKET

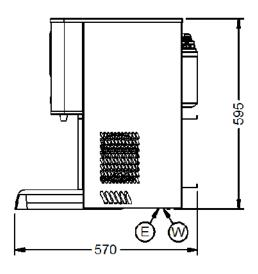
FC04 EBFX WATER FILTER - FROM 2015

PI36 INLET CONNECTION HOSE EB

Technical Picture













Lincat Limited

Whisby Road,

Lincoln, LN6 3QZ,

United Kingdom

Company No: 2175448

A member company of

Customer Care

Tel: +44 1522 875500

Email: care@lincat.co.uk

Export Customers

Tel: +44 1522 503250

Email: export@lincat.co.uk

Opening Hours

Monday - Friday:

8.30am - 5pm



Product Code: EB3FX/HC/PB Page Number: 3 Print Date: 20/05/2019