BLUE SEAL EVOLUTION SERIES®

Technical data sheet for **ELECTRIC GRIDDLE 600mm**

EP514-B, EP514-CB, EP514-LS

- Heavy-duty thermostatic electric griddle
- 20mm thick griddle plate
- Ribbed plate options
- Mirror chromed plate options
- Top weld sealed plates
- 7.2kW heating elements
- 2 models of base unit
- Rear rollers
- Stainless steel exterior
- Easy clean
- Easy service
- Fully modular

Overall Construction

Griddle

- 20mm thick machined top plates standard
- Optional ribbed plate sections
- Optional mirror finish hard chrome plates
- 2.5mm thick stainless steel splash guards sides and rear
- 2.5mm thick grease channel
- Single temperature control zone
- Welded hob surround with 1.5mm stainless steel bull nose
- Side panels 1.2mm stainless steel
- Splashback 1.2mm stainless steel
- Enamelled control panel
- Stainless steel grease drawer
- Overlapping finish at front and rear of plate for easy clean

Bench mount (supplied as -B model)

- Four 63mm dia. heavy-duty 1.2mm stainless steel bench legs with adjustable feet
- Adjustable height 80mm 105mm

Cabinet base (supplied as -CB model)

- Fully modular for match suite finish
- Double skin 0.9mm stainless steel interior and exterior
- Optional GN 1/1 4 position racking kit
- 63mm dia. heavy-duty 1.2mm stainless steel legs with two adjustable feet at front and two rollers at rear

Leg stand (supplied as -LS model)

- Fully modular for matched suite finish
- Framed top for connection to Griddle
- 63mm dia. heavy-duty 1.2mm stainless steel legs with two adjustable feet at front and two rollers at rear
- Fully modular framed stand shelf with 0.9mm stainless steel finish
- Quick assembly design

Controls

- 50-300°C thermostat
- Single temperature control zone
- Large easy use control knob heat resistant reinforced
- Easy view control settings on knob
- Indicator lights for power and heating
- Over-temperature safety cut-out

Cleaning and Servicing

- All models with easy clean stainless steel external finish
- Plate is finished front and rear with overlap construction to remove cleaning traps
- Control service through front of unit



Technical data sheet for **ELECTRIC GRIDDLE** 600mm

Specifications Elements 3 x 2.4kw stainless steel sheathed heating elements

Electrical requirements

7 2kW 230-240Vac, 50/60Hz, 1P+N+E, 30A

Plate

Cooking surface 592mm x 530mm, 3138cm2

Dimensions

Bench models Width 600mm Depth 812mm Height 315mm Incl. splashback 485mm

All models (excluding Bench model) Width 600mm Depth 812mm Height 915mm Incl. splashback 1085mm

Packing data

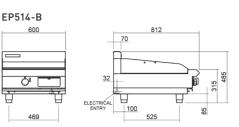
Bench and Leg Stand models 0.37m3 Width 645mm Depth 870mm Height 665mm

Cabinet Base models 0.70m3

Width 6/5mm Depth 870mm Height 1255mm

Options

Adjustable feet at rear Joining caps Castors Ribbed plate options Mirror chromed plate options

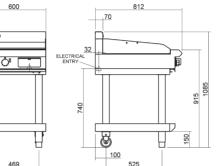


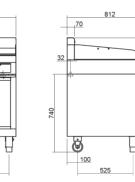
EP514-LS


FP514-CB

600

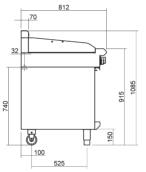
Ű.







160



OBLUE SEAL

www.blue-seal.co.uk www.bluesealevolution.com

United Kingdom

Blue Seal Limited Unit 67 Gravelly Business Park Gravelly Birmingham B24 8TQ England Telephone 0121-327 5575 Facsimile 0121-327 9711 Email sales@blue-seal.co.uk www.blue-seal.co.uk

Australia

Moffat Pty Limited 740 Springvale Rd Mulgrave Victoria 3170 Australia Telephone 03-9518 3888 Facsimile 03-9518 3833 Email vsales@moffat.com.au www.moffat.com.au

New Zealand

Moffat Limited 16 Osborne St PO Box 10-001 Christchurch 8011 New Zealand Telephone 03-389 1007 Facsimile 03-389 1276 Email sales@moffat.co.nz www.moffat.co.nz



IS09001 Quality Management Standard

Designed and manufactured by

MOFFAT

All Blue Seal products are designed and manufactured by Moffat using the internationally recognised IS09001 quality management system, covering design, manufacture and final inspection, ensuring consistent high quality at all times.

CE

develop and improve its products, Moffat Limited reserves the right to change specifications and design without notice.

Printed in China © Copyright Moffat Ltd Moffat/5992/BH/2.5M/09.07

BLUE SEAL EVOLUTION SERIES®